Kafkas Univ Vet Fak Derg 28 (5): 613-620, 2022 DOI: 10.9775/kvfd.2022.27770

Research Article

Associations Between c.2832A > G Polymorphism of *CAST* Gene and Meat Tenderness in Cattle: A Meta-Analysis

Ender UZABACI ^{1,a (*)} Deniz DINCEL ^{2,b}

¹Bursa Uludag University, Faculty of Veterinary Medicine, Department of Biometry, TR-16059 Bursa - TÜRKİYE ²Bursa Uludag University, Faculty of Veterinary Medicine, Department of Genetics, TR-16059 Bursa - TÜRKİYE ORCIDs: ^a 0000-0002-9634-0055; ^b 0000-0002-8015-9032

Article ID: KVFD-2022-27770 Received: 15.05.2022 Accepted: 14.08.2022 Published Online: 15.08.2022

Abstract: Genes or genetic markers related to meat quality have been studied for many years. The *CAST* gene is one candidate gene affecting meat tenderness in cattle. This meta-analysis aimed to examine the association of c.2832A>G polymorphism of the *CAST* gene and meat tenderness in cattle. According to the determined criteria, 17 studies were included in the meta-analysis, and pooled ratios of allele and genotype frequencies were calculated. In addition, the combined Warner-Braztler Shear Force values were calculated for three studies that reported these values according to genotypes for the meat tenderness feature. Heterogeneity between studies and publication bias were also tested. As a result of the meta-analysis, pooled ratios of AA, AG, and GG genotypes are 0.578, 0.342, and 0.080; pooled ratios of A and G alleles are 0.777 and 0.223. The highest pooled ratios were obtained for AA genotype and A allele. The combined Warner-Braztler shear force values were calculated as 3.707, 3.893, and 5.137 kilogram-force for AA, AG, and GG genotypes. The highest mean shear force value was obtained for the GG genotype. In conclusion, the meta-analysis results examined the relationship between c.2832A>G polymorphism of the *CAST* gene and meat tenderness were closer to the population parameter. This study may improve genetic selection and provide new strategies to increase meat quality in cattle.

Keywords: CAST gene, Cattle, Meta-analysis, Meat tenderness, Polymorphism

CAST Geninin c.2832A > G Polimorfizmi ile Sığırlarda Et Gevrekliği Arasındaki İlişki: Bir Meta-Analizi

Öz: Et kalitesiyle ilgili genler veya genetic belirteçler uzun yıllardır araştırılmaktadır. *CAST* geni, sığırlarda et gevrekliğini etkileyen bir aday gendir. Bu meta analizi, sığırlarda *CAST* geninin c.2832A>G polimorfizmi ile et gevrekliği arasındaki ilişkiyi incelemeyi amaçlamıştır. Belirlenen kriterlere göre, 17 çalışma meta analize dahil edilmiş ve allel ve genotip frekansların birleştirilmiş oranları hesaplanmıştır. Bunun yanında, etin gevreklik özelliği için Warner-Braztler kesme kuvveti değerlerini genotiplere göre veren üç çalışmanın sonucu için birleştirilmiş kesme kuvveti değeri hesaplanmıştır. Çalışmalar arası heterojenlik ve yayın yanlılığı da test edilmiştir. Meta-analizi sonucunda AA, AG ve GG genotiplerinin birleştirilmiş oranları 0.578, 0.342 ve 0.080; A ve G alellerinin birleştirilmiş oranları 0.777 ve 0.223 olarak elde edilmiştir. En yüksek birleştirilmiş oranlar AA genotipi ve A alleli için elde edilmiştir. Birleştirilmiş Warner-Braztler kesme kuvveti değerleri AA, AG ve GG genotipleri için sırasıyla 3.707, 3.893 ve 5.137 kilogram kuvvet olarak hesaplanmıştır. En yüksek ortalama kesme kuvveti değeri GG genotipi için elde edilmiştir. Sonuç olarak, *CAST* geninin c.2832A>G polimorfizmi ile et gevrekliği arasındaki ilişkinin incelendiği meta-analiz sonuçları populasyon parametresine yakın bulunmuştur. Bu çalışma sığırlarda genetik seçimi geliştirmek ve et kalitesini arttırmak için yeni stratejiler sağlayabilir.

Anahtar sözcükler: CAST geni, Et gevrekliği, Meta-analiz, Polimorfizm, Sığır

INTRODUCTION

Meat tenderness is one of the characteristics that determine meat quality, and it is an essential factor affecting the satisfaction in beef consumption. Two enzymes are responsible for the meat tenderness property used to improve genetic selection: *calpain (CAPN1)* and its inhibitor, calpastatin (*CAST*) genes ^[1]. The *CAPN1* gene, which degrades postmortem myofibrillar proteins, is located on bovine chromosome 29. The *CAST* gene is

How to cite this article?

Uzabaci E, Dincel D: Associations between c.2832A > G polymorphism of *CAST* gene and meat tenderness in cattle: A meta-analysis. *Kafkas Univ Vet Fak Derg*, 28 (5): 613-620, 2022. DOI: 10.9775/kvfd.2022.27770

^(*) Corresponding Author
Tel: +90 224 294 1214 Fax: +90 224 294 1202
E-mail: euzabaci@gmail.com, carkungoz@uludag.edu.tr (E.Uzabaci)



This article is licensed under a Creative Commons Attribution-NonCommercial 4.0 International License (CC BY-NC 4.0)

located on BTA 7^[2,3]. Several markers have been developed in the *CAST* gene and three in the *CAPN1* gene ^[4,5]. These markers were independently examined in previous studies and have been suggested as being associated with meat tenderness in beef cattle ^[1,4,5].

Especially several variants of the *CAST* gene have been reported in studies conducted on different breeds of cattle ^[6-8]. Some of these studies examined the association between c.2832A>G polymorphism of the *CAST* gene and meat tenderness. Different results were obtained due to sample sizes ^[7,9,10]. To address this problem about differences, large sample sizes or meta-analysis are required to determine the genetic effects of the c.2832A>G polymorphism on meat tenderness in cattle.

Systematic reviews and meta-analysis studies combine the findings from different studies on the same subject and evaluate them using statistical methods. Accordingly, the statistical power and precision of estimating an SNP effect on a trait in individual studies with small sample sizes can be increased with meta-analysis studies that have also become widespread in genetics. Even though the previous meta-analyses had discussed the association between different gene variants and milk yield in cattle ^[11-13], this study examines the relationship between the related gene and meat tenderness.

This study aimed to evaluate the genotype and allele frequencies of c.2832A>G polymorphism of the bovine *CAST* gene with meta-analysis. In addition, it was aimed to examine the relationship of this SNP with meat tenderness in cattle.

MATERIAL AND METHODS

Ethical Statement

This study was performed based on the Preferred Reporting Items for Systematic Reviews and Meta-Analysis (PRISMA) checklist criteria ^[14]. The data for this research were collected from online databases, so this study does not require any ethical permission.

Literature Search Strategy

A comprehensive literature search was conducted through PubMed and Web of Science databases in January 2022 using the keywords "*calpastatin* gene" and "cattle" to detect relevant studies.

Inclusion and Exclusion Criteria

The inclusion criteria were as follows: (a) studies providing genotype and/or allele frequencies and sample sizes of *CAST* gene c.2832A>G polymorphism in cattle; (b) the full text can be obtained; (c) published in English or Turkish language. All relevant reports were screened first by title and then full-text to avoid duplication. Exclusion

criteria are (a) about other *CAST* gene polymorphisms; (b) duplicated data; (c) abstract, review, and case reports; (d) provided insufficient data; (e) other species experiments. In addition, for subgroup analysis to examine the relationship between the *CAST* gene c.2832A>G polymorphism and meat tenderness, studies reporting the Warner-Braztler Shear Force (WBSF) values according to genotypes (AA, AG, and GG) were included.

Data Extraction

All authors independently screened all selected studies in full text to determine whether they met the inclusion and exclusion criteria. A standard data extraction form was used to extract the following data: first author's name, publication year, region, cattle breed, sample size, genotype (AA, AG, and GG), and allele (A and G) gene frequencies. In some studies, the frequencies of the genotypes were not given separately. In this case, only allele frequencies were included in those studies. In addition, in some studies, the frequencies were obtained by calculating ratios, while in some studies, the genotype frequencies were calculated manually. Since some studies used more than one breed and frequencies were specified for each breed in detail, each breed was taken as a separate study. Any disagreement was resolved by discussion between the authors. For subgroup analysis to examine the relationship between the CAST gene c.2832A>G polymorphism and meat tenderness, least-square means (with standard error) of WBSF values according to genotypes were extracted. When the standard error of the mean was reported, it was converted to standard deviation.

Statistical Analysis

Before meta-analysis, publication bias was evaluated quantitatively with Begg's adjusted rank correlation test and graphically with funnel plots. The heterogeneity of effect sizes between studies was assessed with the Cochran Q test. Q statistics and I² statistics were calculated. I² values higher than 50% were considered as high heterogeneity. Based on the heterogeneity test results, the fixed-effect model was used when heterogeneity was low; otherwise, a random effect model was employed to compute pooled effect sizes. In this study, pooled ratios were calculated with 95% confidence intervals concerning all the genotypes (AA, AG, and GG) and allele (A and G) frequencies. In evaluating genotype and allele frequencies, studies were classified according to cattle breeds as Bos taurus, Bos indicus, and cross breed. Analyzes were performed separately for both breed type and total. In addition, point estimates of WBSF values were calculated for each genotype separately (Hedges method). In the evaluation of heterogeneity and publication bias, α =0.10 was taken. R software (version 4.1.2) was utilized to perform a metaanalysis in this study.

RESULTS

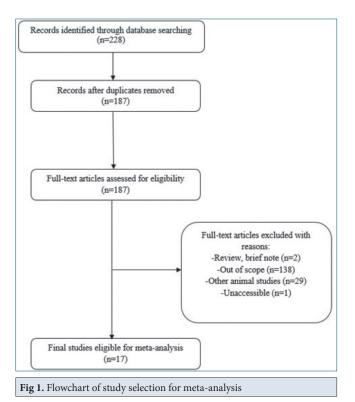
Study Characteristics

The study selection process is shown in Fig. 1. A total of 228 articles were retrieved. According to the inclusion and exclusion criteria, the final selected articles were 17 and were published from 2006 to 2021. The characteristics of the selected studies and frequency distribution of genotype and allele gene were presented in *Table 1*. Since frequency values of more than one cattle breed were reported in some studies, each result was considered as a separate trial result. For this reason, the relevant table includes 26 trial results from 17 publications. The findings of 21 trials reporting genotype frequencies (AA, AG, and GG) and 26 trials containing allele frequencies (A and G) were given in this table. Among the identified studies, the relationship between meat tenderness and c.2832A>G polymorphism of bovine CAST gene was examined, and Warner-Braztler Shear Force (WBSF) values were entirely reported in three studies. WBSF values of these studies according to genotypes were given in *Table 2*.

Meta-analysis Results

All meta-analysis results applied to combine the genotype and allele frequencies are represented in *Table 3*. Cochran's Q and I^2 test statistics were reported with p values in the relevant table.

Considering all the studies, according to calculated $I^2(\%)$ and P values, statistically significant (P<0.001) and high heterogeneity was detected in all genotypes and alleles.



Therefore, the pooled ratios were obtained with the random effect model. As a result of the meta-analysis, the AA genotype pooled ratio of 0.578 (0.485-0.666) was calculated higher than AG and GG genotypes, and the A allele pooled ratio of 0.777 (0.725-0.822) was calculated higher than the G allele. Forest plots related to the meta-analysis of genotypes and alleles for all studies were represented in *Fig. 2*. As a result of Begg's test, it was determined that there was no publication bias for all genotypes and alleles. Funnel plots represented in *Fig. 3* also showed no evidence of publication bias.

According to meta-analysis results for *Bos taurus* breed, calculated $I^2(\%)$ and p values show that there is statistically significant (P<0.001) and high heterogeneity in all genotypes and alleles. Therefore, the pooled ratios were obtained with the random effect model. The AA genotype pooled ratio of 0.626 (0.512-0.727) was calculated higher than AG and GG genotypes, and the A allele pooled ratio of 0.798 (0.742-0.845) was calculated higher than the G allele. Also, it was determined that there was no publication bias for all genotypes and alleles with Begg's test.

The meta-analysis results of the *Bos indicus* breed for AA genotype (Q=23.41, P<0.001, I^2 =87.2%) and AG genotype (Q=13.12, P=0.004, I^2 =77.1%) show that heterogeneity is statistically significant and high. For the GG genotype, the heterogeneity between studies is not significant (P=0.542), and a fixed-effect model was used to calculate the pooled ratio. For A and G alleles, statistically significant and high heterogeneity (Q= 9.36, I^2 =67.9%, P=0.025) was detected. For studies including *Bos indicus* breed cattle, the AG genotype pooled ratio was calculated higher than AA and GG genotypes. The A allele pooled ratio was higher than the G allele.

According to meta-analysis results for the cross breed of *Bos indicus* and *Bos taurus*, calculated $I^2(\%)$ and p values show statistically significant and high heterogeneity in only the AA genotype (Q=13.02, P=0.023, I^2 =61.6%). The random-effects model was used to calculate the effect size for the AA genotype, and the fixed effect model was used for other genotypes and alleles. For studies including cross breeds, the AA genotype pooled ratio was calculated higher than AG and GG genotypes, and the A allele pooled ratio was higher than the G allele. The Begg's test could not be performed because less than ten studies were included in the meta-analysis for *Bos indicus* and cross breed groups.

To examine the association between c.2832A>G polymorphism of the *CAST* gene and meat tenderness, three studies with sufficient data were combined with a metaanalysis. All results are represented in *Table 4*. High heterogeneity was determined (I^2 =71.40%, P=0.030) for the AA genotype, and pooled mean of WBSF value in

No	Ctor In		Country	Devid		Genotype Frequency (n)			Allele Frequency (n)	
No	Study	Year		Breed	n	AA	AG	GG	A	G
1	Allais et al. ^[6]	2011	France	Blonde d'Aquitaine	971	568	358	45	747	224
2	Allais et al. [6]	2011	France	Charolais		738	321	35	899	195
3	Allais et al. ^[6]	2011	France	Limousin	1245	838	384	23	1030	215
4	Barendse et al. ^[9]	2007	Australia	Brahman, Angus, Belmont Red	4936	-	-	-	3899	1037
5	Cafe et al. ^[7]	2010	Australia	Brahman	143	51	51	41	77	66
6	Casas et al. ^[1]	2006	USA	MARCIII population ⁺	539	349	166	24	432	107
7	Casas et al. ^[15]	2013	USA	Hereford, Angus, Red Poll crosses	248	-	-	-	206	42
8	Castro et al. ^[16]	2016	Colombia	Braunvieh, Limousin, Normande	85	-	-	-	60	25
9	Curi et al. ^[10]	2009	Brazil	Nelore	114	39	49	26	64	50
10	Curi et al. ^[10]	2009	Brazil	Angus x Nelore		53	14	0	60	7
11	Curi et al. ^[10]	2009	Brazil	Rubia Gallega x Nelore		29	15	0	37	7
12	Curi et al. ^[10]	2009	Brazil	Canchim		20	17	4	29	12
13	Curi et al. ^[10]	2009	Brazil	Brangus three-way crosses ⁺⁺		13	6	0	16	3
14	Curi et al. ^[10]	2009	Brazil	Braunvieh three-way crosses****		7	8	0	11	4
15	Cushman et al. ^[17]	2021	USA	MARCIII population	187	58	97	32	107	80
16	Frylinck et al. ^[18]	2009	South Africa	Brahman	19	11	8	0	15	4
17	Frylinck et al. ^[18]	2009	South Africa	Simmental	20	16	4	0	18	2
18	Frylinck et al. ^[18]	2009	South Africa	Nguni	19	14	5	0	17	2
19	Gruber et al. ^[19]	2011	USA	Charolais-Angus crosses	343	261	82	0	302	41
20	Johnston and Graser [20]	2010	Australia	Angus, Hereford, Murray Grey, Shorthorn	3136	-	-	-	2741	395
21	Li et al. ^[21]	2010	South Korea	Chinese cattle breeds		112	73	27	149	63
22	Morris et al. ^[22]	2016	New Zealand	Jersey-Limousin, Angus and Hereford-crosses		664	75	7	702	44
23	Pintos and Corva [8]	2011	Argentina	Argentinian Angus		-	-	-	211	57
24	Tait et al. ^[23]	2014a	USA	MARCIII population ⁺	199	95	82	22	136	63
25	Tait et al. ^[24]	2014b	USA	MARCIII population ⁺	254	101	128	25	165	89
26	Tizioto et al. ^[25]	2014	Brazil	Nelore	178	30	99	49	80	98
Total		15142	4067	2042	360	12210	2932			

Table 2. The Warner-Braztler Shear Force (WBSF) values according to the CAST - c.2832A >G genotypes										
No	Study	Year	AA			AG	GG			
			n	LSM±SE	n	LSM±SE	n	LSM±SE		
1	Cafe et al. ^[7]	2010	51	4.74±1.93	51	4.98±1.93	41	5.54±1.93		
2	Curi et al. ^[10]	2009	39	3.46±0.07	49	3.88±0.07	26	-		
3	Li et al. ^[21]	2010	112	3.98±0.19	73	4.01±0.22	27	5.13±0.28		
* Values of shear force presented as least square mean ± standard error (LSM±SE) (in kgf unit); LSM: Least square mean										


the studies was calculated with a random effect model as 3.707 (3.210-4.203) kgf. Heterogeneity was not significant for AG and GG genotypes (I^2 =0.00%). Therefore, the fixed-effect model was chosen, and pooled mean of WBSF values was calculated as 3.893 (3.762-4.024) kgf and 5.137 (4.594-5.679) kgf for AG and GG genotypes, respectively. The highest mean shear force value was obtained for the GG genotype. Begg's test could not be applied because the combined studies were less than 10.

DISCUSSION

In this study, 17 out of 228 publications retrieved from Pubmed and Web of Science were suitable for metaanalysis. Firstly, genotype and allele frequencies obtained from studies examining the c.2832A>G polymorphism of the bovine CAST gene were combined with a metaanalysis. This step combined 21 frequency values for AA, AG and GG genotypes and 26 frequency values for

Table 3. Evaluation results of genotype and allele frequencies of CAST gene with meta-analysis method										
	Genotype/Allele		Number of Trials	Pooled Ratio	95% CI	Heterogeneity			Publication Bias	
Cattle Breed						Cochran Q	P Value	I ² (%)	P Value*	
		AA	11	0.626	0.512-0.727	384.08	< 0.001	97.4	0.139	
	Genotype	AG	11	0.316	0.243-0.399	243.83	< 0.001	95.9	0.585	
Bos taurus		GG	11	0.058	0.029-0.094	146.71	< 0.001	94.5	0.697	
	Allel	А	15	0.798	0.742-0.845	321.28	< 0.001	95.6	0.804	
		G	15	0.202	0.155-0.258	321.28	< 0.001	95.6	0.804	
	Genotype	AA	4	0.327	0.209-0.472	23.41	< 0.001	87.2	-	
		AG	4	0.433	0.361-0.534	13.12	0.004	77.1	-	
Bos indicus		GG	4	0.240	0.227-0.310	1.23	0.542	0.0	-	
	Allel	А	4	0.538	0.453-0.620	9.36	0.025	67.9	-	
		G	4	0.462	0.380-0.547	9.36	0.025	67.9	-	
	Genotype	AA	6	0.653	0.544-0.749	13.02	0.023	61.6	-	
		AG	6	0.317	0.257-0.384	8.65	0.124	42.2	-	
Cross breed		GG	6	0.030	0.007-0.050	13.20	1.000	0.0	-	
	Allel	А	7	0.791	0.780-0.802	8.36	0.213	28.2	-	
		G	7	0.209	0.198-0.220	8.36	0.213	28.2	-	
	Genotype	AA	21	0.578	0.485-0.666	587.96	< 0.001	96.6	0.717	
		AG	21	0.342	0.288-0.401	300.70	< 0.001	93.3	0.952	
Total		GG	21	0.080	0.046-0.141	340.50	< 0.001	96.5	0.393	
10101	Allel	А	26	0.777	0.725-0.822	549.11	< 0.001	95.4	0.774	
		G	26	0.223	0.178-0.275	549.11	< 0.001	95.4	0.774	

* Begg and Mazumdar Rank Correlation Test



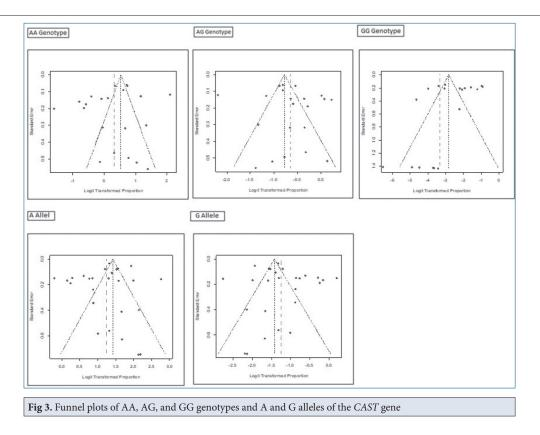


Table 4. Meta-analysis results of WBSF values by genotypes of the CAST gene										
Conotimo	Number of Study	WBSF	95% CI	Heterogeneity						
Genotype	Number of Study	W DSF	93% CI	Cochran Q	P Value	I ² (%)				
AA	3	3.707	3.210-4.203	6.99	0.030	71.40				
AG	3	3.893	3.762-4.024	0.63	0.728	0.00				
GG	2	5.137	4.594-5.679	0.04	0.850	0.00				

A and G alleles. Then, as a subgroup analysis, the results of studies giving WBSF values showing the relationship between c.2832A>G polymorphism of the *CAST* gene and meat tenderness were combined.

According to the results of this study, the pooled ratio of AA was 57.8%; however, the AA genotype proportions of individual studies ranged between 17% to 89%. The pooled ratio of AG genotype was 34.2%; however, the AG genotype proportions of individual studies ranged between 10% to 56%. For the GG genotype, the pooled ratio was 8%; however, the GG genotype proportions of individual studies ranged between 1% to 29%. In addition, the pooled ratio was 78%; however, the A allele proportions of individual studies ranged between 45% to 94%. The pooled ratio was 22%; however, the G allele proportions of individual studies ranged between 6% to 55% (Fig. 2). This result shows that different individual studies vary significantly in genotype and allele gene frequencies. Therefore, the need for a meta-analysis of genotype and allele frequencies of CAST gene c.2832A>G polymorphism in cattle was justified.

Due to the genetic heterogeneity of the cattle breeds used in the studies included in meta-analysis, studies were classified in three groups in order to create more homogeneous subgroups. When the results obtained with this method were examined, it was determined that there was homogeneity between the studies in the *Bos indicus* and cross breed groups. In addition, in contrast to *Bos taurus*, cross breed and total evaluation, the pooled ratio of AG genotype was higher in the *Bos indicus* group than AA and GG genotypes.

According to meta-analysis results, the combined WBSF value for the AA genotype was higher than that observed in Li et al.^[21] and lower than in other studies. WBSF value calculated by meta-analysis was very close to the value found by Curi et al.^[10]. The results of the two studies for the GG genotype were combined, and the pooled WBSF value was the same as for Li et al.^[21]. There was no WBSF value for the GG genotype in the study of Curi et al.^[10].

Considering the studies that examined the relationship between the c.2832A > G polymorphism of the CAST gene and meat tenderness, it was stated that this marker was significantly associated with WBSF. In the study of Li et al.^[21], it was noted that the WBSF value did not differ between AA and AG genotypes, and the highest value belonged to the GG genotype, while Curi et al.^[10] found that the WBSF value was significantly different between the AA and AG genotypes. The differences in the results show the necessity of the meta-analysis method.

The applications of the meta-analysis method in genetic studies in veterinary medicine are increasing rapidly. While bringing together results of studies on the same subject in genetics, it is necessary to identify studies that examine the same polymorphism of the same gene, and this is quite difficult. There are meta-analysis studies examining the effects of different gene polymorphisms on growth and yield characteristics for different animal species [26,27]. In meta-analysis studies on cattle, growth hormone gene allul polymorphism [11], CSN3 gene polymorphism ^[12], *Beta-lactoglobulin* gene polymorphism ^[28], UASMS2 polymorphism in the leptin gene ^[29], MspI derived variants of growth hormone gene [30] were examined. Especially in studies conducted on cattle, the effects of related genes on milk yield were investigated. Only one of them examined meat quality in cattle^[29].

Unlike the others, the *CAST* gene in cattle was considered in this study. Among the many polymorphisms of the *CAST* gene, which were determined to affect meat tenderness, studies in which the *c.2832A>G* polymorphism in cattle were studied were included. Many criteria are examined in studies evaluating meat quality. However, only studies examining the meat tenderness feature were discussed in this study. Also, the association between the *CAST* gene's c.2832A>G polymorphism and meat tenderness has been investigated. Different results were obtained due to sample sizes ^[7,9,10]. Meta-analysis synthesized the results of the studies examining the relationship between *CAST* gene c.2832A>G polymorphism and meat tenderness in cattle in this research.

This study has some limitations. Because only the articles published in English and Turkish were selected, the results of the studies written in other languages could not be included. In addition, shear force values for very few studies could be obtained due to insufficient information in the analyses for meat tenderness.

In conclusion, with this meta-analysis, the genotype and allele frequencies of a polymorphism of the *CAST* gene and its association with meat tenderness were examined in detail. With the pooled ratio of genotype and allele frequencies and combined mean WBSF values for the AA, AG, and GG genotypes, closer results to the population parameter could be obtained. This study may provide valuable information on improving meat quality in cattle production. This SNP can be used as a reliable genetic marker for meat tenderness as a meat quality trait in cattle breeding.

AVAILABILITY OF DATA AND MATERIALS

The dataset generated during the current study is available from the corresponding author (E. Uzabaci) on reasonable request.

ETHICAL STATEMENT

The data for this research were collected from online databases, so this study does not require any ethical permission.

FUNDING SUPPORT

This research received no specific grant from the public, commercial, or not-for-profit funding agencies.

CONFLICT OF INTERESTS

The authors declared that there is no conflict of interest.

AUTHOR CONTRIBUTIONS

EU, DD: Conception and design; DD: Acquisition of data; EU: Analysis and interpretation of data, writing the article; EU, DD: Final approval of the article.

REFERENCES

1. Casas E, White SN, Wheeler TL, Shackelford SD, Koohmaraie M, Riley DG, Chase CC, Johnson DD, Smith TPL: Effects of calpastatin and μ -calpain markers in beef cattle on tenderness traits. *J Anim Sci*, 84 (3): 520-525, 2006. DOI: 10.2527/2006.843520x

2. Smith TP, Casas E, Rexroad CE 3rd, Kappes SM, Keele JW: Bovine *CAPN1* maps to a region of BTA29 containing a quantitative trait locus for meat tenderness. *J Anim Sci*, 78 (10): 2589-2594, 2000. DOI: 10.2527/2000.78102589x

3. Bishop MD, Koohmaraire M, Killefer J, Kappes S: Rapid communication: Restriction fragment length polymorphisms in the bovine calpastatin gene. *J Anim Sci*, 71 (8): 2277, 1993. DOI: 10.2527/1993.7182277x

4. Page BT, Casas E, Heaton MP, Cullen NG, Hyndman DL, Morris CA, Crawford AM, Wheeler TL, Koohmaraie M, Keele JW, Smith TPL: Evaluation of single nucleotide polymorphisms in *CAPN1* for association with meat tenderness in cattle. *J Anim Sci*, 80 (12): 3077-3085, 2002. DOI: 10.2527/2002.80123077x

5. White SN, Casas E, Wheeler TL, Schackelford SD, Koohmaraie M, Riley DG, Chase CC Jr, Johnson DD, Keele JW, Smith TPL: A new single nucleotide polymorphism in *CAPN1* extends the current tenderness marker test to include cattle of *Bos indicus*, *Bos taurus*, and crossbred descent. *J Anim Sci*, 83 (9): 2001-2008, 2005. DOI: 10.2527/2005.8392001x

6. Allais S, Journaux L, Levéziel H, Payet-Duprat N, Raynaud P, Hocquette JF, Lepetit J, Rousset S, Denoyelle C, Bernard-Capel C, Renand G: Effects of polymorphisms in the calpastatin and μ-calpain genes on meat tenderness in 3 French beef breeds. *J Anim Sci*, 89 (1): 1-11, 2011. DOI: 10.2527/ jas.2010-3063

7. Cafe LM, Mcintyre BL, Robinson DL, Geesink GH, Barendse W, Pethick DW, Thompson JM, Greenwood PL: Production and processing studies on calpain-system gene markers for tenderness in Brahman cattle: 2. Objective meat quality. *J Anim Sci*, 88 (9): 3059-3069, 2010. DOI: 10.2527/ jas.2009-2679

8. Pintos D, Corva PM: Association between molecular markers for beef tenderness and growth traits in Argentinian Angus cattle. *Anim Genet*, 42

(3): 329-332, 2011. DOI: 10.1111/j.1365-2052.2010.02160.x

9. Barendse W, Harrison BE, Hawken RJ, Ferguson DM, Thompson JM, Thomas MB, Bunch RJ: Epistasis between calpain and its inhibitor calpastatin within breeds of cattle. *Genetics*, 176 (4): 2601-2610, 2007. DOI: 10.1534/genetics.107.074328

10. Curi RA, Chardulo LAL, Mason MC, Arrigoni MDB, Silveria AC, De Oliveira HN: Effect of single nucleotide polymorphisms of CAPN1 and CAST genes on meat traits in Nellore beef cattle (*Bos indicus*) and in their crosses with *Bos taurus. Anim Genet*, 40 (4): 456-462, 2009. DOI: 10.1111/j.1365-2052.2009.01859.x

11. Akçay A, Daldaban F, Çelik E, Arslan K, Akyüz B: Meta analysis of allele and genotype frequency of growth hormone (bGH) gene alul polymorphism, which is effective on milk yield in Holstein cattle. *Kafkas Univ Vet Fak Derg*, 26 (5): 687-695, 2020. DOI: 10.9775/kvfd.2020.24256

12. Mahmoudi P, Rostamzadeh J, Rashidi A, Zergani E, Razmkabir M: A meta-analysis on association between CSN3 gene variants and milk yield and composition in cattle. *Anim Genet*, 51 (3): 369-381, 2020. DOI: 10.1111/ age.12922

13. Ozdemir M, Kopuzlu S, Topal M, Bilgin OC: Relationships between milk protein polymorphisms and production traits in cattle: A systematic review and meta-analysis. *Arch Anim Breed*, 61, 197-206, 2018. DOI: 10.5194/aab-61-197-2018

14. Moher D, Liberati A, Tetzlaff J, Altman DG, The PRISMA Group: Preferred reporting items for systematic reviews and meta-analyses: The PRISMA statement. *PLoS Med*, 6 (7): 123-130, 2009. DOI: 10.1371/journal. pmed.1000097

15. Casas E, Duan Q, Schneider MJ, Shackeford SD, Wheeler TL, Cundiff LV, Reecy JM: Polymorphisms in *calpastatin* and *mu-calpain* genes are associated with beef iron content. *Anim Genet*, 45 (2): 283-284, 2013. DOI: 10.1111/age.12108

16. Castro S, Ríos M, Ortiz Y, Manrique C, Jiménez A, Ariza F: Association of single nucleotide polymorphisms in *CAPN1*, *CAST* and *MB* genes with meat color of Brahman and crossbreed cattle. *Meat Sci*, 117, 44-49, 2016. DOI: 10.1016/j.meatsci.2016.02.021

17. Cushman RA, Bennet GL, Tait Jr RG, Mcneel AK, Casas E, Smith TPL, Freetly HC: Relationship of molecular breeding value for beef tenderness with heifer traits through weaning of their first calf. *Theriogenology*, 173, 128-132, 2021. DOI: 10.1016/j.theriogenology.2021.07.020

18. Frylinck L, Van Wyk GL, Smith TPL, Strydom PE, Van Marle-Köster E, Webb EC, Koohmaraie M, Smith MF: Evaluation of biochemical parameters and genetic markers for association with meat tenderness in South African feedlot cattle. *Meat Sci*, 83 (4): 657-665, 2009. DOI: 10.1016/j. meatsci.2009.07.016

19. Gruber SL, Tatum JD, Engle TE, Chapman PL, Enns RM, Belk KE, Smith GC: Effects of genetic markers and implant strategy on longissimus and gluteus muscle tenderness of calf-fed steers and heifers. *J Anim Sci*, 89 (5): 1401-1411, 2011. DOI: 10.2527/jas.2010-2893

20. Johnston DJ, Graser HU: Estimated gene frequencies of GeneSTAR

markers and their size of effect on meat tenderness, marbling, and feed efficiency in temperate and tropical beef cattle breeds across a range of production systems. *J Anim Sci*, 88 (6): 1917-1935, 2010. DOI: 10.2527/ jas.2009-2305

21. Li J, Zhang LP, Gan QF, Li JY, Gao HJ, Yuan ZR, Gao X, Chen JB, Xu SZ: Association of *CAST* gene polymorphisms with carcass and meat quality traits in Chinese commercial cattle herds. *Asian Australas J Anim Sci*, 23 (11): 1405-1411, 2010. DOI: 10.5713/ajas.2010.90602

22. Morris CA, Cullen NG, Hickey SM, Dobbie PM, Veenvliet BA, Manley TR, Pitchford WS, Kruk ZA, Bottema CDK, Wilson T: Genotypic effects of calpain 1 and calpastatin on the tenderness of cooked M. longissimus dorsi steaks from Jersey x Limousin, Angus and Hereford-cross cattle. *Anim Genet*, 37 (4): 411-414, 2006. DOI: 10.1111/j.1365-2052.2006.01483.x

23. Tait Jr RG, Shackelford SD, Wheeler TL, King DA, Casas E, Thallman RM, Smith TPL, Bennett GL: μ-Calpain, calpastatin, and growth hormone receptor genetic effects on preweaning performance, carcass quality traits, and residual variance of tenderness in Angus cattle selected to increase minor haplotype and allele frequencies. *J Anim Sci*, 92 (2): 456-466, 2014. DOI: 10.2527/jas.2013-7075

24. Tait Jr RG, Shackelford SD, Wheeler TL, King DA, Keele JW, Casas E, Smith TPL, Bennett GL: *CAPN1*, *CAST*, and *DGAT1* genetic effects on preweaning performance, carcass quality traits, and residual variance of tenderness in a beef cattle population selected for haplotype and allele equalization. *J Anim Sci*, 92 (12): 5382-5393, 2014. DOI: 10.2527/jas.2014-8211

25. Tizioto PC, Gromboni CF, Nogueira ARA, Souza MM, Mudadu MA, Tholon P, Rosa AN, Tullio RR, Medeiros SR, Nassu RT, Regitano LCA: Calcium and potassium content in beef: Influences on tenderness and associations with molecular markers in Nellore cattle. *Meat Sci*, 96 (1): 436-440, 2014. DOI: 10.1016/j.meatsci.2013.08.001

26. Chong Y, Liu G, Jiang X: Effect of *BMPRIB* gene on litter size of sheep in China: A meta-analysis. *Anim Reprod Sci*, 210,106175, 2019. DOI: 10.1016/j. anireprosci.2019.106175

27. Mahmoudi P, Rashidi A, Rostamzadeh J, Razmkabir M: Association between c.1189G > A single nucleotide polymorphism of GDF9 gene and litter size in goats: A meta-analysis. *Anim Reprod Sci*, 209, 106140, 2019. DOI: 10.1016/j.anireprosci.2019.106140

28. Bangar YC, Patil CS, Magotra A, Yadav AS: Meta-analysis of gene polymorphism of beta-lactoglobulin gene in Indian dairy cows. *Biochem Genet*, 60 (3): 1039-1048, 2022. DOI: 10.1007/s10528-021-10153-9

29. Wang L, Raza SHA, Gui L, Li S, Liu X, Yang X, Wang S, Zan L, Zhao C: Associations between UASMS2 polymorphism in leptin gene and growth, carcass and meat quality traits of cattle: A meta-analysis. *Anim Biotechnol*, 33 (2): 279-288, 2022. DOI: 10.1080/10495398.2020.1805327

30. Bangar YC, Magotra A, Yadav AS, Patil CS: Meta-analysis of *MspI* derived variants of growth hormone gene associated with milk yield in dairy cattle. *Growth Horm IGF Res*, 63:101459, 2022. DOI: 10.1016/j. ghir.2022.101459